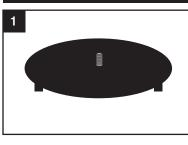
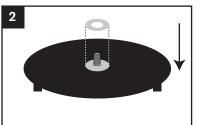
TC Hand Sanitizer Station

Assembly Instructions



STAND ASSEMBLY

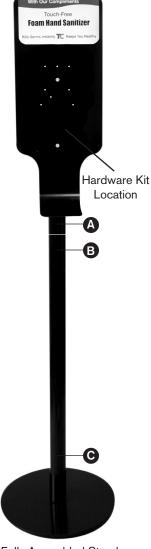




3

1. Set base plate with rubber feet on the floor.

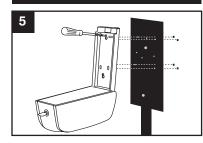
- 2. Add lock washer (from enclosed hardware kit) to top of base plate on center threaded extension.
- 3. Attach recessed end of lower column to the base plate, by twisting it clockwise until firmly attached (no gap).
- 4. Place upper column into lower column and twist clockwise to tighten completely.



Fully Assembled Stand

C

MOUNTING DISPENSER



 Using the hardware kit included, attach dispenser to mounting plate, and tighten firmly. (Hardware kit includes 4 screws and 4 lock nuts for attaching the dispenser.)

technical concepts

World Headquarters: Serving North and South America

Technical Concepts LLC 1301 Allanson Road Mundelein, Illinois 60060 U.S.A. Toll Free: 1-800-551-5155 Fax: 1-800-551-5046 **European Headquarters:** Serving Europe, Africa and Middle East

Technical Concepts International Ltd. Peterborough, PE2 6WA, England Phone: +44 (0)870 568 6824 Asian Headquarters: Serving Asia and Pacific

Technical Concepts Asia No. 887, Jalan Perindustrian Bukit Minyak, Bukit Minyak 14100, Penang, Malaysia Phone: (60) 4 508 5008

